Q4 2023

alphatrust andromeda

Investment Focus

ALPHATRUST-ANDROMEDA Investment Trust S.A. is the only closed- end fund listed on the Athens Stock Exchange. Seeks to invest in fundamentally sound assets in the domestic equity and fixed income markets with a medium to long term horizon.

The portfolio is managed by ALPHATRUST.

		cts

NAV PER SHARE	€ 8.37
SHARE PRICE	€ 6.46
NAV	€ 29.95 mn
MARKET CAP	€ 23.11 mn
NUMBER OF SHARES	3,576,883

Participation in Indices

FTSE/ATHEX High Dividend Yield Index

ATHEX ESG Index ATHEX Select Index

Premium/Discount

Min 2023	-23.23%
Max 2023	-8.51%
Average 2023	-15.98%
31/12/2023	-22.85%



- Equity 87.93%
- Cash 5.10%
- Buy Back 3.53%
- Fixed Income 3.43%

Manager's Comment

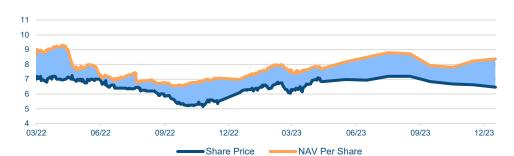
The deterioration of the investment climate in October was mainly the result of the geopolitical tensions in the Middle East. However, the resilient macroeconomic indicators, the corporate profitability figures, as well as important business developments, have significantly reduced volatility. Furthermore, the upgrade of the Greek economy to investment grade status by both S&P and FITCH, as well as the successful completion of the disposal of National Bank's shares by the HFSF with the significant demand oversupply of 22% and the respective disposal of 11% of HelleniQ Energy's shares, have restored the upward momentum at the Athens Stock Exchange. Other good news for the market was the listing of two REICs on the ASE, namely TRADE ESTATE and ORILINA. Also, the possibility of rate cuts by the main Central Banks sooner than expected, following the latest inflation readings, has moderated investments concerns globally.

At the macroeconomic level, according to the Hellenic Statistical Authority (ELSTAT), during the 3rd quarter of 2023, Gross Domestic Product (GDP) increased by 2.1% compared to the corresponding quarter of 2022 (in volume terms and based on seasonally adjusted data). "The Economist" ranked Greece, for the second time in a row, at the top of the list out of 35 countries with the best economic performance for 2023. At the microeconomic level, based on the published 9month results, most companies showed an improvement in organic profitability, while in several cases their results were better than expected. However, the increased financial costs, mainly due to elevated interest rates, negatively affected several groups with high debt obligations. It is worth mentioning that the financial results of the listed companies support their valuations.

Consequently, in the 4rth quarter of 2023 the ASE Composite Index closed at 1,293.14 units, up by 6,93%. Therefore, the Greek stock market completed an impressive year with annual gains of 39.08%, which constitutes one of the highest performances worldwide.

Looking forward into 2024, with an expected GDP growth rate of 2.9%, positive expectations about the Greek Stock market are sustained. Regarding the first quarter of 2024, the IPO of the Athens International Airport is under way, as well as the privatization of Piraeus Bank with the divestment of HFSF.

Share Price & Nav Per Share Chart







Top 10 Equity Holdings Note 1						
Company	% of Total					
TITAN CEMENT INTERNATIONAL	6.48%					
QUEST HOLDINGS	5.50%					
PETROS PETROPOULOS	4.55%					
HELLENIC TELECOMMUNICATION ORGANIZATION	4.52%					
PPC	4.06%					
ENTERSOFT	3.40%					
JUMBO	3.19%					
SARANTIS	3.07%					
FLEXOPACK	3.01%					
PIRAEUS FINANCIAL HOLDINGS	3.01%					
Total	40.78%					

alphatrust andromeda

Q4 2023

OASIS (ASE)

BLOOMBERG

REUTERS RIC

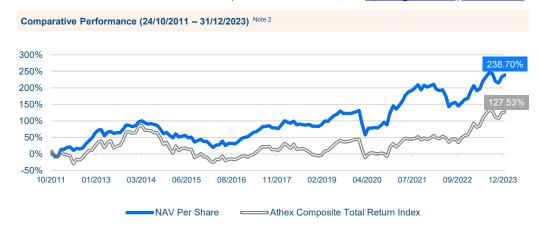
Shareholders Department: tel. + 30 210 6289341, email: m.printsiou@andromeda.eu | www.andromeda.eu

Company Overview							
INCEPTION DATE	25/7/2000						
LISTING DATE (IPO)	19/12/2001						
DOMICILE	Greece						
BASE CURRENCY	EUR						
Share Codes							
ISIN	GRS433003019						

ANDRO

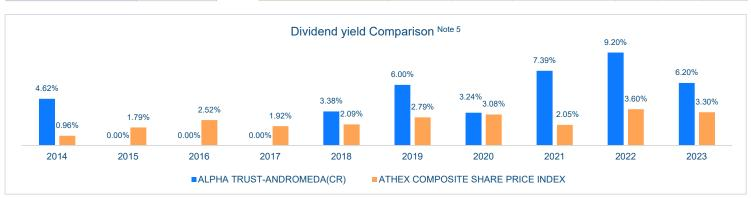
ANDRO GA

ANDRr.AT



Performance update Note 3	SCI Note 4 (05/08/2022)
NAV Per Share	33.40%
Share Price	15.18%
ATHEX Composite Total Return Index	34.91%

Performance update Note 3	Q4	YTD	2022	2021	2020	2019	2018
NAV Per Share	5.70%	26.41%	-12.55%	24.75%	7.88%	24.35%	-2.45%
Share Price	-5.56%	5.90%	-21.29%	33.62%	-3.45%	20.18%	12.12%
ATHEX Composite Total Return Index	7.74%	43.52%	4.08%	12.69%	-9.03%	53.64%	-21.97%



Dividents (D) & Capital Potures (P)

Risk Return Data Note 6							
VOLATILITY							
ALPHA TRUST-ANDROMEDA	12.88%	ВЕТА	0.58				
ATHEX COMPOSITE SHARE PRICE INDEX	17.79%	R SQUARE	63.37%				
SHARPE RATIO	1.37	CORRELATION	0.80				
SORTINO RATIO	1.681						

Dividents (L) & Ca	pitai Retu	rns (R)					
Ex. Date	Туре	€ / share	Ex. Date	Туре	€ / share	Ex. Date	Туре	€ / share
(30/10/23)	D	0.200	(31/12/19)	R	0.188	(22/04/10)	D	2.500
(22/05/23)	D	0.200	(12/0/19)	R	0.188	(29/09/09)	R	1.500
(08/12/22)	D	0.180	(05/04/18)	D	0.188	(26/03/09)	R	3.000
(23/05/22)	D	0.256	(29/04/14)	D	0.200	(14/08/08)	D	2.000
(12/01/22)	D	0.128	(23/11/11)	R	25.000	(12/03/08)	D	3.750
(15/12/21)	D	0.128	(09/09/11)	R	1.250	(10/08/07)	D	2.500
(29/06/21)	D	0.445	(21/03/11)	R	2.500	(09/03/07)	D	4.250
(24/09/20)	R	0.188	(10/09/10)	R	1.250	(10/08/06)	D	2.000

Source: ALPHA TRUST, Athens Stock Exchange, Bloomberg

Notes: 1. Average weighted quarterly data, 2. 24/10/2011: Decision of Extraordinary General Shareholders Meeting for Share capital decrease via capital return to shareholders & Against dissolution and liquidation of the Company, 3. Performance is dividend adjusted, excluding Own Shares, 4. Share Capital Increase, 5. Adjusted for the 1/100 Reverse Split on 03/09/2012 and the split (4:1) on 27/10/2021, 6. Risk-Returns performance measures for the last year of observations

This report contains data regarding past transactions and services and does not constitute binding or secure predictions with regards to future results of those transactions and services. This report is intended for information purposes only. Part of the information and data of this report have been collected from reliable sources, nevertheless there is no guarantee for their accuracy or their validity. Any data and estimations contained herein do not constitute under any circumstances analysis, instigation (or the opposite) or investment advice for specific transactions. The companies ALPHA TRUST and ALPHA TRUST-ANDROMEDA Investment Trust S.A. bear no liability for any investment that may take place based on estimates published in this report, since money markets and capital markets are subject to unforeseeable fluctuation and the return on the investments may be either losses or profits and consequently under no circumstances can it be guaranteed. ALPHA TRUST is the portfolio manager of ALPHA TRUST-ANDROMEDA Investment Trust S.A. shares, while is entitled to exercise voting rights corresponding to 25.6152% in total, of the total number of voting rights attached to ALPHA TRUST-ANDROMEDA Investment Trust S.A. shares (data as at 31/12/2023).